
CARMIGNAC PORTFOLIO EMERGING PATRIMOINE F CHF ACC HDG



Recommended minimum investment horizon:



LUXEMBOURG SICAV SUB-FUND

LU0992631720

INVESTMENT OBJECTIVE

Flexible multi-asset emerging market fund combining three performance drivers: emerging equities, bonds and currencies. With the ability to adjust the net equity exposure up to 50% and the modified duration [-4 ;+10], the Fund seeks to benefit from market upturns while limiting drawdowns. The fund adopts a sustainable, responsible approach, favouring countries and companies that deliver solutions to environmental and social challenges, consistently taking into account ESG criteria. The Fund aims to outperform its reference indicator over a recommended investment horizon of 5 years.

PERFORMANCE (%) (Net of fees)

	Fund	Reference Indicator
Week	-1.02	-1.63
Month	-1.02	-2.34
Beginning of the year	1.46	0.08
5 Years	13.02	17.14

ANNUAL PERFORMANCE (%) (Net of fees)

	2024	2023	2022	2021	2020	2019	2018	2017	2016	2015
F CHF Acc Hdg	-0.11	6.25	-9.57	-4.89	20.39	18.77	-14.25	7.38	9.63	-0.90
Reference Indicator	8.25	6.65	-8.39	1.61	1.51	18.23	-5.84	10.58	13.97	-5.09

Past performance is not necessarily indicative of future performance. Performances are net of fees (excluding possible entrance fees charged by the distributor).

ASSET ALLOCATION

Equities	37.8%
Emerging Markets	37.8%
Latin America	7.6%
Asia	29.8%
Eastern Europe	0.4%
Bonds	51.7%
Developed Countries Government Bonds	0.5%
Emerging Markets Government Bonds	41.1%
Developed Countries Corporate Bonds	0.2%
Emerging Markets Corporate Bonds	9.9%
Cash, Cash Equivalents and Derivatives Operations	10.5%

NET CURRENCY EXPOSURE OF THE FUND

Euro		70.9%
US Dollar	9.6%	
Chilean Peso	5.2%	
Turkish Lira	5.0%	
Brazilian Real	4.8%	
Tenge	4.7%	
Mexican Peso	4.2%	
Yen	2.4%	
Renminbi (Yuan)	1.7%	
Peruvian (Nuevo) Sol	1.5%	
Others	-9.9%	

Look through currency exposure, based on the home market of the foreign company.



KEY FIGURES

Equity Investment Rate	37.8%
Net Equity Exposure	29.6%
Modified Duration	4.2
Yield to Maturity ⁽¹⁾	7.7%
Average Rating	BBB-
Number of Equity Issuers	32
Number of Bond Issuers	42
Number of Bonds	58
Active Share	90.4%
(1) Calculated at the fixed income bucket level	

(1) Calculated at the fixed income bucket level

PROFILE

FUND

SFDR Fund Classification: Article 8 Domicile: Luxembourg Fund Type: UCITS Legal Form: SICAV SICAV Name: Carmignac Portfolio Fiscal Year End: 31/12 Subscription/Redemption: Daily Order Placement Cut-Off Time: Before 18:00 (CET/CEST) Fund Inception Date: 31/03/2011

SHARE

Dividend Policy: Accumulation Date of 1st NAV: 15/11/2013 Base Currency: CHF

FUND MANAGER(S)

Xavier Hovasse since 25/02/2015 Abdelak Adjriou since 11/08/2023

REFERENCE INDICATOR⁽²⁾

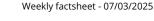
40% MSCI EM NR index + 40% JPM GBI-EM Global Diversified Composite index + 20% €STR capitalized index. Quarterly Rebalanced.



* For the share class Carmignac Portfolio Emerging Patrimoine F CHF Acc Hdg. Risk Scale from the KID (Key Information Document). Risk 1 does not mean a risk-free investment. This indicator may change over time. (2) Until 31/12/2012, the reference indicators' equity indices were calculated ex-dividend. Since 01/01/2013, they have been calculated with net dividends reinvested. Until 31/12/2021, the reference indicator was 50% MSCI Emerging Markets index, 50% JP Morgan GBI - Emerging Markets Global Diversified Index. The performances are presented using the chaining method.

MARKETING COMMUNICATION

Please refer to the KID/prospectus of the fund before making any final investment decisions. For more information please visit www.carmignac.ch



EQUITY COMPONENT

EQUITY DERIVATIVES

	Short	Long
EURO STOXX 50 PR	×	
S&P 500 INDEX	×	
Total (Short + Long)	-8.2	2%

SECTOR BREAKDOWN

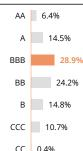
Information Technology		26.5%
Consumer Discretionary		23.4%
Financials		18.7%
Utilities		12.2%
Real Estate	7	.7%
Healthcare	2.6	5%
Communication Services	2.4	1%
Consumer Staples	2.3	\$%
Industrials	2.2	.%
Materials	2.0	1%

TOP TEN - EQUITIES

Name	Country	Sector	%
TAIWAN SEMICONDUCTOR MANUFACTURING CO LTD	Taiwan	Information Technology	6.7%
CENTRAIS ELETRICAS BRASILEIRAS SA	Brazil	Utilities	4.6%
VIPSHOP HOLDINGS LTD	China	Consumer Discretionary	2.5%
KOTAK MAHINDRA BANK LTD	India	Financials	1.9%
GRUPO FINANCIERO BANORTE SAB DE CV	Mexico	Financials	1.8%
HYUNDAI MOTOR CO	South Korea	Consumer Discretionary	1.6%
EMBASSY OFFICE PARKS REIT	India	Real Estate	1.6%
HONG KONG EXCHANGES & CLEARING LTD	Hong Kong	Financials	1.4%
JD.COM INC	China	Consumer Discretionary	1.4%
SAMSUNG ELECTRONICS CO LTI	DSouth Korea	Information Technology	1.1%
Total			24.6%

BOND COMPONENT

RATING BREAKDOWN



TURITY BREAKDOWN							
< 1 Year	5.3%						
1 - 3 Years	5.8%						
3 - 5 Years	11.5%						
5 - 7 Years	2.6%						

MA

Maturity dates are based on the next call date when available

7 -10 Years

> 10 Years

17.9%

57.0%

Name	Country	Rating	%
POLAND 2.00% 25/08/2036	Poland	Investment Grade	7.5%
CZECH REPUBLIC 1.95% 30/07/2037	Czech Republic	Investment Grade	3.3%
PETROLEOS MEXICANOS 4.75% 26/02/2029	Mexico	High Yield	2.9%
IVORY COAST 6.88% 17/10/2040	Ivory Coast	High Yield	2.9%
SOUTH AFRICA 8.50% 31/01/2037	South Africa	High Yield	2.6%
UKRAINE 1.75% 01/02/2034	Ukraine	High Yield	2.0%
COLOMBIA 7.50% 02/11/2033	Colombia	Investment Grade	1.5%
PERU 5.35% 12/08/2040	Peru	Investment Grade	1.5%
EGYPT 7.62% 29/05/2032	Egypt	High Yield	1.5%
ECUADOR 5.50% 31/07/2035	Ecuador	High Yield	1.4%
Total			27.0%

CHARACTERISTICS

Share Class	Date of 1st NAV	Bloomberg	ISIN	Management Fee	Entry costs ⁽¹⁾	Exit costs ⁽²⁾	Management fees and other administrative or operating costs ⁽³⁾	Iransaction	Performance fees ⁽⁵⁾	Minimum Initial Subscription ⁽⁶⁾
F CHF Acc Hdg	15/11/2013	CAREPFC LX	LU0992631720	Max. 0.85%	_	_	1,17%	0.86%	20%	_

(1) We do not charge an entry fee. (2) We do not charge an exit fee for this product. (3) of the value of your investment per year. This estimate is based on actual costs over the past year. (4) of the value of your investment per year. This is an estimate of the costs incurred when we buy and sell the investments underlying the product. The actual amount varies depending on the quantity we buy and sell. (5) when the share class overperforms the Reference indicator during the performance period. It will be payable also in case the share class has overperformed the reference indicator but had a negative performance. Underperformance is clawed back for 5 years. The actual amount will vary depending on how well your investment performs. The aggregated cost estimation above includes the average over the last 5 years, or since the product creation if it is less than 5 years. (6) Please refer to the prospectus for the minimum subsequent subscription amounts. The prospectus is available on the website: www.carmignac.com.

MAIN RISKS OF THE FUND

EQUITY: The Fund may be affected by stock price variations, the scale of which is dependent on external factors, stock trading volumes or market capitalization. INTEREST RATE: Interest rate risk results in a decline in the net asset value in the event of changes in interest rates. CREDIT: Credit risk is the risk that the issuer may default. EMERGING MARKETS: Operating conditions and supervision in "emerging" markets may deviate from the standards prevailing on the large international exchanges and have an impact on prices of listed instruments in which the Fund may invest.

The Fund presents a risk of loss of capital.

IMPORTANT LEGAL INFORMATION

Source: Carmignac at 07/03/2025. **This document is intended for professional clients.** Copyright: The data published in this presentation are the exclusive property of their owners, as mentioned on each page. From 01/01/2013 the equity index reference indicators are calculated net dividends reinvested. This document may not be reproduced, in whole or in part, without prior authorisation from the management company. This document does not constitute a subscription offer, nor does it constitute investment advice. Access to the Fund may be subject to restrictions with regard to certain persons or countries. The Fund is not registered in North America, in South America, in Asia nor is it registered in Japan. The Funds are registered in Singapore as restricted foreign scheme (for professional clients only). The Fund has not been registered under the US Securities Act of 1933. The Fund may not be offered or sold, directly or indirectly, for the benefit or on behalf of a U.S. person, according to the definition of the US Regulation S and/or FATCA. The Fund presents a risk of loss of capital. The risks and fees are described in the KID (Key Information Document). The Fund's prospectus, KIDs and annual reports are available at www.carmignac.com, or upon request to the Management Company. The KID must be made available to the subscriber prior to subscription. The Management Company can cease promotion in your country anytime. Investors have access to a summary of their rights in English on the following link at section 5: https://www.carmignac.com/en_US/regulatory-information. - In Switzerland) S.A.. Route de Signy 35, CH-1260 Nyon. The paying agent is CACEIS on the following link at section 5: https://www.carmignac.com/en_US/regulatory-information. - In Switzerland, the Fund's respective prospectuses, KIDs and annual report are available at www.carmignac.ch, or through our representative in Switzerland, CACEIS (Switzerland) S.A., Route de Signy 35, CH-1260 Nyon. The paying agent is CACEIS Bank, Montrouge, Nyon Branch / Switzerland, Route de Signy 35, 1260 Nyon. - In the United Kingdom, the Fund's respective prospectuses, KIDs and annual reports are available at www.carmignac.co.uk, or upon request to the Management Company, or for the French Funds, at the offices of the Facilities Agent at BNP PARIBAS SECURITIES SERVICES, operating through its branch in London: 55 Moorgate, London EC2R. This material was prepared by Carmignac Gestion, Carmignac Gestion Luxembourg or Carmignac UK Ltd and is being distributed in the UK by Carmignac Gestion Luxembourg. Reference to certain securities and financial instruments is for illustrative purposes to highlight stocks that are or have been included in the portfolios of funds in the Carmignac range. This is not intended to promote direct investment in those instruments, nor does it constitute investment advice. The Management Company is not subject to prohibition on trading in these instruments prior to issuing any communication. The portfolios of Carmignac without previous notice. The decision to invest in the promoted fund should take into account all its characteristics or objectives as described in its prospectus. account all its characteristics or objectives as described in its prospectus.

CARMIGNAC GESTION, 24, place Vendôme - F-75001 Paris - Tél : (+33) 01 42 86 53 35 Investment management company approved by the AMF Public limited company with share capital of € 13,500,000 - RCS Paris B 349 501 676 CARMIGNAC GESTION Luxembourg, - City Link - 7, rue de la Chapelle - L-1325 Luxembourg - Tel : (+352) 46 70 60 1 Subsidiary of Carmignac Gestion - Investment fund management company approved by the CSSF Public limited company with share capital of € 23,000,000 - RCS Luxembourg B 67 549

MARKETING COMMUNICATION

Please refer to the KID/prospectus of the fund before making any final investment decisions. For more information please visit www.carmignac.ch

