
CARMIGNAC PORTFOLIO GLOBAL BOND F USD YDIS HDG

LUXEMBOURG SICAV SUB-FUND



Recommended minimum investment horizon: EARS



Monthly Factsheet - 31/07/2024

LU2278973172

INVESTMENT OBJECTIVE

International fixed income fund that implements interest rate, credit and currency strategies across the globe. Its flexible and opportunistic style enables the Fund to implement a largely unconstrained, conviction-driven allocation and swiftly adapt, when necessary, to fully exploit opportunities in all market conditions. In addition, the Fund seeks to invest sustainably for long-term growth and implements a socially responsible investment approach. The Fund aims to outperform its reference indicator over 3 years.

Fund Management analysis can be found on P.3

PERFORMANCE

Past performance is not necessarily indicative of future performance. Performances are net of fees (excluding possible entrance fees charged by the distributor).

FUND PERFORMANCE VS. REFERENCE INDICATOR SINCE LAUNCH (Basis 100 - Net of fees)



CUMULATIVE AND ANNUALIZED PERFORMANCE (as of 31/07/2024 - Net of fees)

	Cumula	tive Performance	(%)	Annualised Performance (%)				
_	1 Year	3 Years	Since 04/01/2021	3 Years	Since 04/01/2021	Since 01/09/2021		
F USD YDis Hdg	5.49	3.86	3.88	1.27	1.07	1.4		
Reference Indicator	3.31	-10.35	-10.40	-3.57	-3.02	-3.6		
Category Average	5.63	-4.50	-4.68	-1.52	-1.33	_		
Ranking (Quartile)	3	1	0	1	0	_		

Source: Morningstar for the category average and quartiles.

ANNUAL PERFORMANCE (%) (Net of fees)

	2023	2022	2021
F USD YDis Hdg	5.25	-3.95	0.99
Reference Indicator	0.50	-11.79	0.60

STATISTICS (%)

	1 Year	3 Years	Launch
Fund Volatility	4.2	4.5	4.2
Indicator Volatility	4.7	6.8	6.5
Sharpe Ratio	0.4	-0.1	-0.1
Beta	0.7	0.5	0.5
Alpha	-0.0	0.1	0.0

Calculation : Weekly basis



VAR

3.5%
4.2%



A. Adjriou

KEY FIGURES

Modified Duration	5.3
Yield to Maturity ⁽¹⁾	6.2%
Average Rating	BBB
Average Coupon	4.9%
Number of Bond Issuers	99
Number of Bonds	133
(1) Calculated at the fixed income bucket level.	

FUND

SFDR Fund Classification: Article 8 Domicile: Luxembourg Fund Type: UCITS Legal Form: SICAV SICAV Name: Carmignac Portfolio Fiscal Year End: 31/12 Subscription/Redemption: Daily Order Placement Cut-Off Time: Before 18:00 (CET/CEST) Fund Inception Date: 14/12/2007 Fund AUM: 734M€ / 795M\$ (2) Fund Currency: EUR

SHARE

Dividend Policy: Distribution Date of 1st NAV: 04/01/2021 Base Currency: USD Share class AUM: 0.19M\$ NAV: 99.01\$ Morningstar Category™: Global Bond - USD Hedged ****

Overall Morningstar Rating " 07/2024

FUND MANAGER(S)

Abdelak Adjriou since 01/09/2021

REFERENCE INDICATOR

JP Morgan Global Government Bond Index (coupons reinvested).

OTHER ESG CHARACTERISTICS

Minimum % Taxonomy Alignment 0% Minimum % Sustainable Investments 0% Principal Adverse Impact Indicators Yes

* For the share class Carmignac Portfolio Global Bond F USD YDis Hdg, Risk Scale from the KID (Key Information Document), Risk 1 does not mean a risk-free investment. This indicator may change over time. (2) Exchange Rate EUR/USD as of 31/07/2024.

MARKETING COMMUNICATION

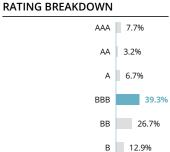
Please refer to the KID/prospectus of the fund before making any final investment decisions. For more information please visit www.carmignac.ch

ASSET ALLOCATION

Bonds	93.1%
Developed Countries Government Bonds	27.2%
North America	9.2%
Asia-Pacific	3.2%
Europe	14.8%
Emerging Markets Government Bonds	30.9%
Africa	5.9%
Latin America	15.7%
Asia	0.8%
Eastern Europe	4.3%
Middle East	4.2%
Developed Countries Corporate Bonds	15.8%
Consumer Discretionary	1.5%
Consumer Staples	0.5%
Energy	4.7%
Financials	7.1%
Industrials	0.3%
Materials	0.5%
Real Estate	1.2%
Emerging Markets Corporate Bonds	15.6%
Consumer Discretionary	0.2%
Energy	10.2%
Financials	2.3%
Industrials	0.4%
Materials	1.6%
Real Estate	0.5%
Communication Services	0.3%
Utilities	0.1%
Collateralized Loan Obligation (CLO)	3.5%
Equities	0.9%
Money Market	0.0%
Cash, Cash Equivalents and Derivatives Operations	6.1%

MATURITY BREAKDOWN





C 0.6%

CCC 2.9%

NET CURRENCY EXPOSURE OF

THE FUND	
EUR	36.4%
CHF	-1.3%
US Dollar	32.2%
GBP	1.9%
JPY	9.5%
AUD and CAD	1.2%
Latin America	5.6%
Eastern Europe Middle East and Africa	2.7%
ASIAN BLOC	7.9%
Others	3.8%

MODIFIED DURATION BY YIELD CURVE (IN BPS)

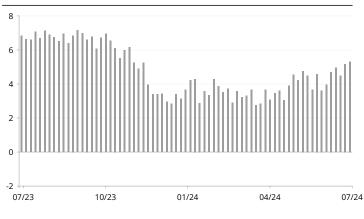
Rebased weights

Euro	0.7
US Dollar	3.2
Pound Sterling	0.8
Yen	-0.8
Australian Dollar	0.3
Mexican Peso	0.4
Others	0.7
Total	5.3

TOP TEN - BONDS

Name	Country	Rating	%
ITALY 3.40% 28/03/2025	Italy	Investment Grade	11.9%
UNITED STATES 0.12% 15/04/2026	USA	Investment Grade	5.1%
DOMINICAN REPUBLIC 6.88% 29/01/2026	Dominican Republic	High Yield	3.9%
ITALY 0.35% 01/02/2025	Italy	Investment Grade	2.9%
MEXICO 8.00% 24/05/2035	Mexico	Investment Grade	2.9%
MEXICO 8.50% 01/03/2029	Mexico	Investment Grade	2.7%
JAPAN 1.30% 20/03/2063	Japan	Investment Grade	2.1%
UNITED STATES 1.50% 15/02/2053	USA	Investment Grade	2.0%
UNITED STATES 2.12% 15/02/2054	USA	Investment Grade	2.0%
PETROLEOS MEXICANOS 6.50% 13/03/2027	Mexico	High Yield	2.0%
Total			37.6%

MODIFIED DURATION - 1 YEAR PERIOD





MARKETING COMMUNICATION

Please refer to the KID/prospectus of the fund before making any final investment decisions. For more information please visit www.carmignac.ch

FUND MANAGEMENT ANALYSIS

MARKET ENVIRONMENT

- In July, we observed a significant development in the US job market, with a decrease in private sector hiring and an increase in the unemployment rate. Additionally, the CPI June data published in July surprised to the downside for both the headline and core inflation.
- Moreover, we believe that the global economy is experiencing a slowdown trend, driven by China's weak domestic economy and Europe's struggling manufacturing sector, although the services sector is holding up relatively well.
- Hence, interest rate strategies performed remarkably well during the month, with the US Treasury yield decreasing by approximately 50 basis points during the month, while the German bund yield decreased by 40 basis points.
- Credit spreads continued to tighten, with the Itraxx Xover index tightening by an additional 23 basis points.
- Within emerging markets, the month proved to be positive for both local and hard currency debt. This positive movement was primarily driven by a more dovish rhetoric from the Federal Reserve and the increasing likelihood of interest rate cuts in September.
- In July, the market also factored in a 15 basis points interest rate hike by the Bank of Japan, resulting in a significant appreciation of the Japanese Yen. This move also benefited some Asian currencies. Lastly, during the month, the US Dollar experienced a slight decline against the Euro, despite an upward move in the final 10 days.
- Lastly, during the month, the US Dollar experienced a slight decline against the Euro, despite an upward move in the final 10 days.

PERFORMANCE COMMENTARY

- The fund achieved a strong positive absolute performance, although it fell short of its reference index.
- Our long rate strategies, whether focused on the US curve or EM local rates, made a positive contribution to the fund's performance. The main contributors in the local rate space were Brazilian, Mexican, and Czech rates.
- Similarly, our investments in external debt had a positive impact on the fund's performance, driven by movements in US rates.
- Additionally, our corporate credit holdings also contributed positively, despite some protective measures in this area.
- Lastly, the fund's performance was affected by currency movements this month. Our long position in the USD and short position in the CNY had a negative impact, while our long position in the Australian Dollar had a positive impact.

OUTLOOK AND INVESTMENT STRATEGY

- Given the current market conditions, we anticipate that duration assets will continue to perform well. That is why we increased our duration above 5 at the end of the month.
- The upcoming interest rate cuts by the FED and the ongoing easing cycle by the ECB create a favorable environment for EM central banks to initiate or continue their own easing policies.
- Hence throughout the month, we added on to our exposure to US duration.
- We also raised our local rate exposure to approximately 100 basis points, with our strongest convictions in Mexico, Brazil, and the Czech Republic. These countries have high real interest rates and a downward trend in inflation.
- We maintain a positive outlook on external currency debt, particularly in specific idiosyncratic stories like Colombia or Pemex, as well as structural names such as Romania and Ivory Coast. However, we exercise caution in the corporate credit space, with around 15% of credit protections on the Itraxx Xover.
- Lastly, we remain cautious on EM currencies, with our main convictions lying in the Brazilian real, Chilean peso, and Korean won. While we maintain a positive view on the US dollar, we have also increased our long position in the Japanese yen, which has finally started to deliver the expected results.







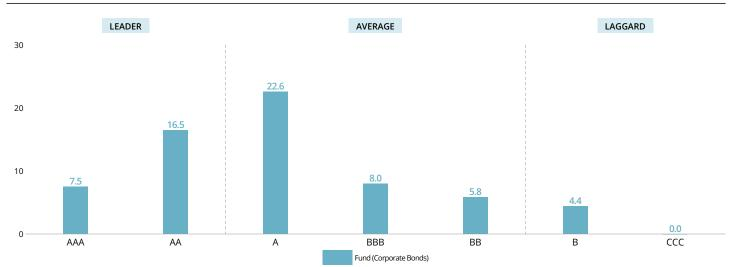
PORTFOLIO ESG SUMMARY

This financial product is classified Article 8 of the Sustainable Finance Disclosure Regulation ("SFDR"). The binding elements of the investment strategy used to select the investments to attain each of the environmental or social characteristics promoted by this financial product are :

- Corporate bond investment universe is actively reduced by at least 20%;
- ESG analysis applied to at least 90% of issuers.

PORTFOLIO ESG COVERAGE		ESG SCORE					
Number of issuers in the portfolio	89	Carmignac Portfolio Global Bond F USD YDis Hdg	A				
Number of issuers rated	88	Source: MSCI ESG					
Coverage Rate	98.9%						
Source: Carmignac							

MSCI ESG SCORE PORTFOLIO



Source: MSCI ESG Score. ESG Leaders represent companies rated AAA and AA by MSCI. ESG Average represent companies rated A, BBB, and BB by MSCI. ESG Laggards represent companies rated B and CCC by MSCI. Portfolio ESG Coverage: 65.9%

TOP 5 ESG RATED PORTFOLIO HOLDINGS

Company	Weight	ESG Rating
LA BANQUE POSTALE SA	1.1%	AAA
FINNAIR PLC	0.3%	AAA
PETROLEUM GEOSERVICES AS	0.2%	AAA
APA INFRASTRUCTURE LTD	0.2%	AAA
UBS GROUP AG	1.1%	AA
Source: MSCI ESG		

For more information regarding product disclosure, please refer to the Sustainability-related Disclosures in accordance with Article 10 available on the Fund's webpage.

MARKETING COMMUNICATION



GLOSSARY

Alpha: Alpha measures the performance of a portfolio compared to its reference indicator. Negative alpha means the fund performed less well than its reference indicator (e.g. if the indicator increased by 10% in one year and the fund increased by only 6%, its alpha is -4). Positive alpha means the fund performed better than its reference indicator (e.g. if the indicator increased by 6% in one year and the fund increased by 10%, its alpha is 4).

Beta: Beta measures the relationship between the fluctuations of the net asset values of the fund and the fluctuations of the levels of its reference indicator. Beta of less than 1 indicates that the fund "cushions" the fluctuations of its index (beta = 0.6 means that the fund increases by 6% if the index increases by 10% and decreases by 6% if the index falls by 10%). Beta higher than 1 indicates that the fund "magnifies" the fluctuations of its reference indicator (beta = 1.4 means that the fund increases by 14% when the index increases by 10% but also decreases by 14% when the index decreases by 10%). Beta of less than 0 indicates that the fund reacts inversely to the fluctuations of its reference indicator (beta = -0.6 means that the fund falls by 6% when the index increases by 10% and vice versa).

Capitalisation: A company's stock market value at any given moment. It is obtained by multiplying the number of shares of a company by its stock exchange price.

Duration: A bond's duration is the period beyond which interest rate variations will no longer affect its return. The duration is like a discounted average lifetime of all flows (interest and capital).

High yield: A loan or bond rated below investment grade because of its higher default risk. The return on these securities is generally higher.

Investment grade: A loan or bond that rating agencies have rated AAA to BBB-, generally indicating relatively low default risk.

Investment/net exposure rate: The investment rate constitutes the volume of assets invested expressed as a percentage of the portfolio. Adding the impact of the derivatives to this investment rate results in the net exposure rate, which corresponds to the real percentage of asset exposure to a certain risk. Derivatives can be used to increase the underlying asset's exposure (stimulation) or reduce it (hedging).

Modified duration: A bond's modified duration measures the risk attached to a given change in the interest rate. Modified duration of +2 means that for an instantaneous 1% rate increase, the portfolio's value would drop by 2%.

Net asset value: Price of all units (in an FCP) or shares (in a SICAV).

Rating: The rating measures the creditworthiness of a borrower (bond issuer).

Sharpe ratio: The Sharpe ratio measures the excess return over the risk-free rate divided by the standard deviation of this return. It thus shows the marginal return per unit of risk. When it is positive, the higher the Sharpe ratio, the more risk-taking is rewarded. A negative Sharpe ratio does not necessarily mean that the portfolio posted a negative performance, but rather that it performed worse than a risk-free investment.

SICAV: Société d'Investissement à Capital Variable (Open-ended investment company with variable capital)

VaR: Value at Risk (VaR) represents an investor's maximum potential loss on the value of a financial asset portfolio, based on a holding period (20 days) and confidence interval (99%). This potential loss is expressed as a percentage of the portfolio's total assets. It is calculated on the basis of a sample of historical data (over a two-year period).

Volatility: Range of price variation of a security, fund, market or index, which enables the measurement of risk over a given period. It is determined using the standard deviation obtained by calculating the square root of the variance. The variance is obtained by calculating the average deviation from the mean, which is then squared. The greater the volatility, the greater the risk.

Yield to Maturity: Yield to Maturity (YTM) is the estimated annual rate of return expected on a bond if held until maturity and assuming all payments made as scheduled and reinvested at this rate. For perpetual bonds, the next call date is used for computation. Note that the yield shown does not take into account the FX carry and fees and expenses of the portfolio. The portfolio's YTM is the weighted average individual bonds holdings' YTMs within the portfolio.

ESG DEFINITIONS & METHODOLOGY

ESG: E for Environment, S for Social, G for Governance

ESG score Calculation: Only the Equity and Corporate Bond holdings of the fund considered. Overall Fund Rating calculated using MSCI Fund ESG Quality Score methodology: excluding cash and non ESG-rated holdings, performing a weighted average of the normalized weights of the holdings and the Industry-Adjusted Score of the holdings, multiplied by (1+Adjustment%) which consists of the weight of positively trending ESG ratings minus the weight of ESG Laggards minus the weight of negatively trending ESG ratings. For a detailed explanation see "MSCI ESG Fund Ratings Methodology,", Section 2.3. Updated June 2021. https://www.ms ci.com/documents/1296102/15388113/MSCI+ESG+Fund+Ratings+Exec+Summary+Methodology.pdf/ec622acc-42a7-158f-6a47-ed7aa4503d4f?t=1562690846881.

Principal Adverse Impacts (PAI): Negative, material, or potentially material effects on sustainability factors that result from, worsen, or are directly related to investment choices or advice performed by a legal entity. Examples include GHG emissions and carbon footprint.

SFDR Fund Classification: Sustainable Finance Disclosure Regulation (SFDR) 2019/2088. EU Act that requires asset managers to classify funds into categories, "Article 8" funds promote environmental and social characteristics, "Article 9" funds have sustainable investments as a measurable objective. In addition to not promoting environmental or social characteristics, "Article 6" funds have no sustainable objectives. For more information, please refer to https://eur-lex.europa.eu/eli/reg/2019/2088/oj

Sustainable Investments: The SFDR defines sustainable investment as an investment in an economic activity that contributes to an environmental or social objective, provided that the investment does not significantly harm any environmental or social objective and that the investee companies follow good governance practices.

Taxonomy Alignment: In the context of an individual company, taxonomy alignment is defined as the proportion of a company's revenue that comes from activities that meet certain environmental criteria. In the context of an individual fund or portfolio, alignment is defined as the portfolio-weight weighted average taxonomy alignment of included companies. For more information, please follow this link: https://ec.europa.eu/info/sites/default/files/business_economy_euro/banking_and_finance/documents/sustainable-finance-taxonomy-faq_en.pdf



MARKETING COMMUNICATION

CHARACTERISTICS

						Exit	Management fees					Single Ye	ar Perforn	nance (%)	
Share Class	Date of 1st NAV	Bloomberg		Performance fees ⁽⁵⁾	Minimum Initial Subscription ⁽⁶⁾	31.07.23-		30.07.21- 29.07.22		31.07.19- 31.07.20					
A EUR Acc	14/12/2007	CARGLBD LX	LU0336083497	Max. 1%	Max. 2%	-	1.2%	1.36%	20%	-	3.6	-4.0	-0.7	0.4	5.7
A EUR Ydis	19/07/2012	CARGBDE LX	LU0807690168	Max. 1%	Max. 2%	-	1.2%	1.36%	20%	_	3.6	-4.0	-0.7	0.4	5.7
A CHF Acc Hdg	19/07/2012	CARGBAC LX	LU0807689822	Max. 1%	Max. 2%	-	1.2%	1.48%	20%	—	1.2	-5.2	-1.0	0.0	5.3
A USD Acc Hdg	19/07/2012	CARGBAU LX	LU0807690085	Max. 1%	Max. 2%	-	1.2%	1.48%	20%	_	4.8	-2.2	0.0	1.2	7.5
E EUR Acc	20/11/2015	CAGBEEC LX	LU1299302254	Max. 1.4%	-	-	1.6%	1.36%	20%	_	3.3	-4.4	-1.1	0.0	5.3
F EUR Acc	15/11/2013	CARGBFE LX	LU0992630599	Max. 0.6%	-	-	0.8%	1.36%	20%	_	4.0	-3.7	-0.4	0.8	6.0
F CHF Acc Hdg	15/11/2013	CARGBFC LX	LU0992630755	Max. 0.6%	-	-	0.8%	1.48%	20%	—	1.5	-4.9	-0.7	0.4	5.6
F USD Acc Hdg	15/11/2013	CARGBFU LX	LU0992630912	Max. 0.6%	-	-	0.8%	1.49%	20%	—	5.1	-1.9	0.4	1.5	7.9
Income A EUR	20/11/2015	CAGBAED LX	LU1299302098	Max. 1%	Max. 2%	-	1.2%	1.36%	20%	_	3.6	-4.1	-0.7	0.4	5.7
Income A CHF Hdg	20/11/2015	CAGBACH LX	LU1299301876	Max. 1%	Max. 2%	-	1.21%	1.48%	20%	_	1.2	-5.3	-1.0	0.0	5.2
Income E USD Hdg	15/11/2013	CARGBEH LX	LU0992630326	Max. 1.4%	-	-	1.6%	1.48%	20%	_	4.5	-2.6	-0.3	0.8	7.1
F EUR Ydis	19/03/2018	CAUGBFE LX	LU1792392216	Max. 0.6%	-	-	0.8%	1.36%	20%	_	3.9	-3.8	-0.4	0.7	6.1
F USD YDis Hdg	04/01/2021	CAUGBFY LX	LU2278973172	Max. 0.6%	-	_	0.81%	1.48%	20%	_	5.5	-1.9	0.4	_	-

(1) of the amount you pay in when entering this investment. This is the most you will be charged. Carmignac Gestion doesn't charge any entry fee. The person selling you the product will inform you of the actual charge. (2) We do not charge an exit fee for this product.

(3) of the value of your investment per year. This estimate is based on actual costs over the past year. (4) of the value of your investment per year. This is an estimate of the costs incurred when we buy and sell the investments underlying the product. The actual amount varies depending on the

quantity we buy and sell. quantity we buy and sell.
(5) when the share class overperforms the Reference indicator during the performance period. It will be payable also in case the share class has overperformed the reference indicator but had a negative performance. Underperformance is clawed back for 5 years. The actual amount will vary depending on how well your investment performs. The aggregated cost estimation above includes the average over the last 5 years, or since the product creation if it is less than 5 years.
(6) Please refer to the prospectus for the minimum subsequent subscription amounts. The prospectus is available on the website: www.carmignac.com.

MAIN RISKS OF THE FUND

CREDIT: Credit risk is the risk that the issuer may default. INTEREST RATE: Interest rate risk results in a decline in the net asset value in the event of changes in interest rates. CURRENCY: Currency risk is linked to exposure to a currency other than the Fund's valuation currency, either through direct investment or the use of forward financial instruments. DISCRETIONARY MANAGEMENT: Anticipations of financial market changes made by the Management Company have a direct effect on the Fund's performance, which depends on the stocks selected.

The Fund presents a risk of loss of capital.

IMPORTANT LEGAL INFORMATION

Source: Carmignac at 31/07/2024. Copyright: The data published in this presentation are the exclusive property of their owners, as mentioned on each page. From 01/01/2013 the equity index reference indicators are calculated net dividends reinvested. This document may not be reproduced, in whole or in part, without prior authorisation from the management company. This document does not constitute a subscription offer, nor does it constitute investment advice. Access to the Fund may be subject to restrictions with regard to certain persons or countries. The Fund is not registered in North America, in South America, in Asia nor is it registered in Japan. The Fund sare registered in Singapore as restricted foreign scheme (for professional clients only). The Fund has not been registered under the US Securities Act of 1933. The Fund may not be offered or sold, directly or indirectly, for the benefit or on behalf of a U.S. person, according to the definition of the US Regulation S and/or FATCA. The Fund presents a risk of loss of capital. The risks and fees are described in the KID (Key Information Document). The Fund's prospectus, KIDs and annual reports are available at www.carmignac.com, or upon request to the Management Company. The KID must be made available to the subscriber prior to subscription. The Management Company can cease promotion in your country anytime. Investors have access to a summary of their rights in English on the following link at section 6: https://www.carmignac.com/en_US/article-page/regulatory-information-1788 - In Switzerland, the Fund's respective prospectuses, KIDs and annual reports are available at www.carmignac.ch, or through our representative in Switzerland, CACEIS (Switzerland) S.A., Route de Signy 35, CH-1260 Nyon.The paying agent is CACEIS Bank, Montrouge, Nyon Branch / Switzerland, Route de Signy 35, 1260 Nyon. - In the United Kingdom, the Funds' respective prospectuses, KIDs and annual reports are available at www.carmignac.co.uk, or upon request to the Management Company, or for the French Funds, at the offices of the Facilities Agent at BNP PARIBAS SECURITIES SERVICES, operating through its branch in London: 55 Moorgate, London EC2R. This material was prepared by Carmignac Gestion, Carmignac Gestion Luxembourg or Carmignac UK Ltd and is being distributed in the UK by Carmignac Gestion Luxembourg. Reference to certain securities and financial instruments is for illustrative purposes to highlight stocks that are or have been included in the portfolios of funds in the Carmignac range. This is not intended to promote direct investment in those instruments, nor does it constitute investment advice. The Management Company is not subject to prohibition on trading in these instruments prior to issuing any communication. The portfolios of Carmignac funds may change without previous notice. The decision to invest in the promoted fund should take into account all its characteristics or objectives as described in its prospectus.

